HOCHIKI WALL SOUNDER & WALL SOUNDER BEACON INSTALLATION INSTRUCTIONS



Products Covered: CHQ-WS2 / CHQ-WS2(WHT) Wall Sounders, CHQ-WSB / CHQ-WSB(WHT) Wall Sounder Beacons, YBO-R/3(RED / YBO-R/3(WHT) Standard Bases, YBO-R/SCI(RED) / YBO-R/SCI(WHT-SNDR) Isolator Bases.

Introduction

The CHQ-WS2 is a loop-powered addressable wall sounder. The CHQ-WSB is a loop-powered addressable wall sounder beacon. Both units are compatible with the standard red mounting base (YBO-R/3(RED)) and the red isolator base (YBO-R/SCI(RED)); the units have connections for both these types of base. Do not attempt to use any other base type with these units. Both sounders and bases are also available in WHITE (see above).

Both the CHQ-WS2 and CHQ-WSB are Ingress Protection rated to IP21 for internal use, but can be made weatherproof when used in conjunction with the WS2-WPK Weather Proofing Kit, in which case they are Ingress Protection rated to IP65*1 but only when used in accordance with the WS2-WPK instructions (2-3-0-627).

Address Setting (with Hand Held Programmer)

The units will need to be manually addressed between 1 and 127. The sounder address can be set using the Hand Held programmer (TCH-B100) as the units both include the appropriate terminals to fit directly onto the Programmer. See the TCH-B100 instructions for further details of address setting. The address must be set before installation.

Tones and Volumes

Table 1 below shows the full range of sound outputs available from the CHQ-WS2 and CHQ-WSB together with the amount of current drawn when operated. The units are also capable of utilising a number of different EN54-3 Approved tones; these are listed in Table 2, page 3. The tone of the sounder and the volume level is selected and controlled by the control panel, therefore check with the control panel manufacturer for options and default values available. The sounder and beacon elements of the CHQ-WSB can be controlled independently, check with the control panel manufacturer for compatibility.

Table 1	CHQ-WS2 / CHQ-WSB (sounder activated)	CHQ-WSB (sounder & beacon activated)
Nominal Sound Output dB(A)*2‡	Current Drawn mA	
90	2.0	7.0
95	3.0	8.0
98	4.5	8.5
100	6.5	11.5
102	8.0	13.0

^{*2} Refer to Application Notes AP084 and AP117 (available from our website) for complete EN54-3 A-weighted sound levels.

Precautions

- ☐ Ensure that the unit is installed in accordance with Local Standards or Regulations.
- Only use the specified Hochiki mounting bases (or WS2-WPK Weather Proofing Kit) with this wall sounder/wall sounder beacon.
- Only install in suitable environments, the following in particular should be avoided: -
 - Excessive ambient temperature.
 - Where excessive condensation or moisture is present (unless WS2-WPK is utilised).
 - Hazardous areas.
- A high voltage tester must not be used with these units or either of the specified bases.
- □ Ensure that the unit is securely fixed to the mounting base (and WS2-WPK if utilised).
- For proper wiring supervision ensure that the cables are wired as shown in Fig 4.

Locking Mechanism

The units can be locked onto the relevant mounting base by removing a plastic lug on the underside of the sounder, refer to Fig. 1.

[‡] @ 1m distance.

^{*1} This product has only been approved to IP33 by LPCB

The unit can then only be removed from the base by using a special removal tool, TSE-SRT, which is available from Hochiki Europe (UK) Ltd.

Installation

Both the CHQ-WS2 wall sounder and the CHQ-WSB Wall Sounder Beacon are designed to be mounted directly onto the Red Standard Mounting Base (YBO-R/3(RED)) or the Red Short-Circuit Isolator Mounting Base (YBO-R/SCI(RED)) in the same method as a Sensor (see Fig. 2). The terminals on the mounting base hold the units in place.

Fix the mounting base to the required surface using appropriate fixings. For correct wiring of the each base type, refer to Fig. 4.

When installing either of these units in exterior locations use the WS2-WPK Weather Proofing Kit. The kit consists of a weatherproof back box and two gaskets, which must be used in conjunction with either mounting base to maintain the IP rating (see Fig. 3). For further information, refer to the WS2-WPK Weather Proofing Kit instructions (2-3-0-627).

Wiring

Please refer to Fig. 4 for wiring the Red Standard Mounting Base (YBO-R/3(RED)) and the Red Short-Circuit Isolator Mounting Base (YBO-R/SCI(RED)):

Key: A: Loop (+) B: Loop (-) C: Cable Screen

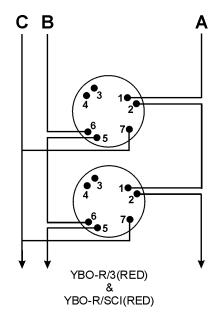


Fig. 4

Remove tab carefully using a pair of pliers.

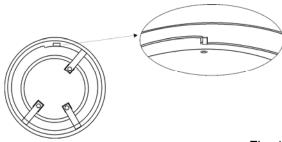
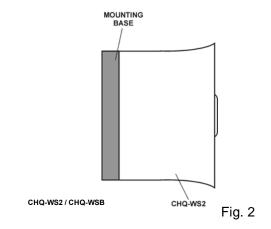


Fig. 1



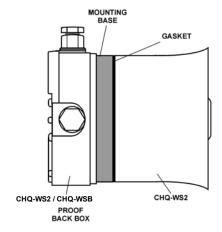


Fig. 3



0832-CPD-0455 0832-CPD-1247 09

EN54-3 Alarm Devices – Sounder CHQ-WS2 CHQ-WSB

Protocol specified in TI/006

CHQ-WS2 Operating Voltage 17 ~ 41 Vd.c.

	T _		able 2	T =	Ta
Tone Number	Tone Description	Graphic Representation	Tone Number	Tone Description	Graphic Representation
0	Sounder Off		19	800 Hz : 250 ms 970 Hz : 250 ms	
1	925 Hz : 250 ms 628 Hz : 250 ms		20	2850 Hz Continuous	
2	925 Hz Continuous		21	2400 Hz : 250 ms 2850 Hz : 250 ms	
3	628 Hz Continuous		22	800 Hz : 500 ms 970 Hz : 500 ms	
4	(French) 554 Hz : 100 ms 440 Hz : 400 ms		23	2850 Hz : 500 ms Off : 500 ms	
5	(Swedish) 660 Hz : 150 ms Off : 150 ms		24	925 Hz : 250 ms Off : 1000 ms	
6	925 Hz : 150 ms Off : 600 ms		25	970 Hz Continuous	
7	670 Hz : 250 ms 845 Hz : 370 ms		26	660 Hz : 1800 ms Off: 1800 ms	
8	Whoop 500 Hz - 1200 Hz 3000 ms Off : 500 ms		27	660 Hz : 6500 ms Off : 13000 ms	
9	1200 Hz : 500 ms 500 Hz : 500 ms		28	660 Hz Continuous	
10	970 Hz : 500 ms Off : 500 ms		29	554 Hz : 500 ms 440 Hz : 500 ms	
11	Sweep 800 Hz - 970 Hz over 140 ms (7 Hz)		30	660 Hz : 500 ms Off : 500 ms	
12	Sweep 800 Hz - 970 Hz over 1000 ms (1 Hz)	11	31	2850 Hz : 150 ms Off : 100 ms	
13	Sweep 800 Hz - 970 Hz over 20 ms (50 Hz)		32	Sweep 2400 Hz – 2850 Hz over 20 ms (50 Hz)	
14	Sweep 2400 Hz – 2850 Hz over 140 ms (7 Hz)		33	Sweep 800 Hz – 970 Hz over 500 ms (2 Hz)	
15	Sweep 2400 Hz – 2850 Hz over 1000 ms (1 Hz)		34	988 Hz : 250 ms 645 Hz : 250 ms	
16	Sweep 300 Hz – 1200 Hz over 1000 ms (1 Hz)		35	510 Hz : 250 ms 610 Hz : 250 ms	
17	ISO8201 : 970 Hz : 500 ms		36	Sweep 800 Hz – 970 Hz over 110 ms (9 Hz)	
18	ISO8201 : 2850 Hz : 500 ms		37	Sweep 800 Hz – 970 Hz over 330 ms (3 Hz)	

Tone Number	Tone Description	Graphic Representation	Tone Number	Tone Description	Graphic Representation
38	845 Hz Continuous		46	440 Hz : 600 ms Off : 600 ms	
39	970 Hz : 1000 ms Off : 1000 ms		47	Whoop 500 Hz – 1200 Hz : 3750 ms Off : 250 ms	
40	800 Hz : 150 ms 970 Hz : 150 ms		48	ISO8201 925 Hz, 628 Hz : 250 ms Off 500 ms	
41	Sweep 2400 Hz – 2850 Hz over 110 ms (9 Hz)		49	ISO8201 : Sweep 300 Hz - 1200 Hz : 500 ms Off : 500 ms	1111
42	Sweep 2400 Hz – 2850 Hz over 330 ms (3 Hz)		50	ISO8201 : Sweep 1200 Hz - 300 Hz : 500 ms Off : 500 ms	
43	2850 Hz : 1000 ms Off : 1000 ms		51	Whoop 500-1200 3.5s/0.5s	
44	2400 Hz : 150 ms 2850 Hz : 150 ms				
45	(German) Whoop 1200 Hz – 500 Hz : 1000ms Off : 10 ms				

CHQ-WSB Volume Compatibility

If a control panel has not implemented the CHQ-WSB then it will be recognised as a YBO-BSB. The table below shows the volume level set as a YBO-BSB and the corresponding level that is set on the CHQ-WSB by any panel configuration software that recognises the CHQ-WSB as a YBO-BSB.

For example, if 55dB(A) is selected on the panel for a YBO-BSB, the actual volume of the CHQ-WSB will set to 90dB(A).

These differences in current should be taken into consideration when calculating total loop loading.

YBO-BSB Setting		
Sound Level dB(A)	Current mA	
Off	Quiescent	\rightarrow
50	0.8	\rightarrow
55	0.8	\rightarrow
60	0.8	\rightarrow
70	0.8	\rightarrow
78	1.5	\rightarrow
80	2.0	\rightarrow
85	3.0	\rightarrow
88	4.5	\rightarrow
90	6.5	\rightarrow
93	8.0	\rightarrow
94	10	\rightarrow
95	11	\rightarrow
98	16	\rightarrow

Corresponding CHQ-WSB Level		
Sound Level dB(A)	Current mA*	
Off	Quiescent	
90	2.0	
90	2.0	
90	2.0	
90	2.0	
90	2.0	
90	2.0	
95	3.0	
98	4.5	
100	6.5	
102	8.0	
102	8.0	
102	8.0	
102	8.0	



Hochiki Europe (UK) Ltd Grosvenor Road, Gillingham Business Park, Gillingham, Kent, ME8 0SA, England Telephone: +44(0)1634 260133

Facsimile: +44(0)1634 260132 Email: sales@hochikieurope.com Web: www.hochikieurope.com Hochiki Europe (UK) Ltd. reserves the right to alter the specification of its products from time to time without notice. Although every effort has been made to ensure the accuracy of the information contained within this document it is not warranted or represented by Hochiki Europe (UK) Ltd. to be a complete and up-to-date description. Please check our web site for the latest version of this document.

^{*} Note that this is sounder current only. If the Beacon is operating please add 5mA to this value.